

SPECIFICATION SHEET

1633 Staunton Ave Los Angeles, CA 90021

FAX. TEL.

(800) 727-9957 (800) 727-9262

(213) 747-3234 (213) 747-4500

E-Mail: sales@coronalighting.com

PRODUCT #: CL-616

Area Lights

Aluminum

**Fixture Specifications:** 

Housing: Die-cast aluminum.

Stem:

Lens:

Die-cast aluminum stem, with 1/2 NPT hub on

bottom.

Finish: Polyester UV powder coated, available in BK-Black,

BZ- Bronze, and RT-Rust

Clear polycarbonate sprinkler guard lens, to

provide weather protection.

Socket: S.C. bayonet socket with, easy tool free

lamp access.

Lamp: 12V, SC Bayonet, 27W max.

> Available in LED (2W & 2.5W) or without lamp. See Lamp guide below for more information.

Wiring:

Fixture is prewired with a 3ft 18-2 direct burial cord

Wire connector sold seperately. Universal connector (CX-839) or gel filled wire nut (CX-854) is available

from Corona Lighting.

**Mounting Spike:** Black 81/2" ABS spike with 1/2" NPT male hub

on top

**Electrical Notes:** A remote 12V transformer is required. Options are

available from Corona Lighting.

Voltage range for LED lamps are 8V-21V. Proper grease/lubricant is suggested on threaded parts during installation process.

Warranty: Limited one (1) year warranty on fixture housing and

and stem against manufacter's defects.



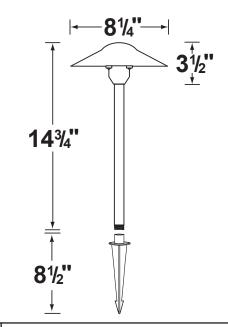




AVAILABLE LED LAMPS (Corona LED lamps have a five (5) year limited warranty against manufacturer's defects)

	_	BEAM		COLOR &	RATED	HALOGEN
LAMP NUMBER	WATTS	SPREAD	LUMEN	TEMP.	HOURS	EQUIVALENT
L-EDBA-2W	2	360°	200	2700K	25,000	20 Watt
L-EDBA-2.5W	2.5	180°	240	2700K	25,000	35 Watt
L-EDBA-2W-3K	2	360°	210	3000K	25,000	20 Watt
L-EDBA-2.5W-3K	2.5	180°	250	3000K	25,000	35 Watt
L-EDBA-AM*	2	360°	170	2000K	25,000	20 Watt

For more additional Lamps, and accessories visit Coronalighting.com



JUB	IINF	UKI	VIA I	IUN

TYPE: DATE:

JOB NAME & ADDRESS:

PRODUCT #:

**TOTAL QUANTITY:** 

LAMP TYPE & WATTAGE:

TRANSFORMER:

CONTRACTOR:

SPECIFIER:

•CL - product # color - lamp - wattage 616 VG - L-EDBA - 2W-3K CL -

Example: CL-616-VG-L-EDBA-2W-3K

<sup>•</sup> When ordering LED lamp with a fixture your part number should follow the format below:



**ACCESSORIES SHEET** 

1633 Staunton Ave Los Angeles, CA 90021

Aluminum

TEL. FAX. (800) 727-9262 (800) 727-9957 (213) 747-4500 (213) 747-3234

E-Mail: sales@coronalighting.com

# PRODUCT #: CL-616

# Mounting Pedestals

CX-601-BK 1" PVC Mounting Pedestal, ½" NPT, Black


CX-601-VG 1" PVC Mounting Pedestal, ½" NPT, Verde Green

CX-603-BK 3" PVC Mounting Pedestal, ½" NPT Female Brass Hub

on top, Black

CX-603-VG 3" PVC Mounting Pedestal, ½" NPT Female Brass Hub

on top, Verde Green



CX-604-BK 1" PVC Adjustable Mounting Pedestal, ½" NPT, Black

CX-621-BK 1" PVC Cap, ½" NPT, Black

CX-621-VG 1" PVC Cap, 1/2" NPT, Verde Green

CX-622-BK 2" PVC Cap, ½" NPT, Black

CX-622-VG 2" PVC Cap, 1/2" NPT, Verde Green

CX-624-BK 3" PVC Cap, 1/2" NPT Female Brass Hub, Black

CX-624-VG 3" PVC Cap, 1/2" NPT Female Brass Hub, Verde Green

#### **Mounting Canopies**

CX-703 Aluminum tree mount canopy 1/2 NPT

Finishes: **BK**- Black, **BZ**- Bronze, **GR**- Green, **GT**- Granite, **RT**- Rust, **VG**- Verde Green,

WH- White



#### **Cable Connectors**

CX-854 Direct Burial Silicone Filled Wire Nut, **Tan** 

CX-858 Speedy Cable Connector, Supply Cable up to 10-2, Black

CX-839 Universal cable connector, Supply cable up to 8-2,

one/Pack Black

CX-LOC Quick-Locking Silicone Filled Wire Connector, 25 Sets (50

per Pack)

## **Ground Spikes**

Area Lights

CX-642-BK 8.5" ABS Spike, ½" NPT, **Black**CX-642-BZ 8.5" ABS Spike, ½" NPT, **Bronze**CX-643-BZ 8.5" ABS Spike, ½" NPT, **Bronze** 



CX-646-BK 8" ABS Spike, 1/2" NPT, Black

CX-646-BR 8" ABS Spike, ½" NPT, **Natural Brass**CX-646-SS 8" ABS Spike, ½" NPT, **Stainless Steel** 

CX-647-BK 10.5" Heavy Duty ABS Spike, ½" NPT, Black

### **Mounting Risers**

CX-671 6" Aluminum Riser, ½ NPT Male/Female

Finishes: **BK**- Black, **BZ**- Bronze, **GR**- Green,

GT- Granite, RT- Rust, VG- Verde Green,

WH- White

CX-672 12" Aluminum Riser, ½ NPT Male/Female

Finishes: **BK**- Black, **BZ**- Bronze, **GR**- Green,

 $\textbf{GT-} \ \text{Granite}, \ \textbf{RT-} \ \text{Rust}, \ \textbf{VG-} \ \text{Verde Green},$ 


WH- White

CX-673 18" Aluminum Riser, ½ NPT Male/Female

Finishes: **BK**- Black, **BZ**- Bronze, **GR**- Green,

GT- Granite, RT- Rust, VG- Verde Green,

WH- White





**ACCESSORIES SHEET** 

1633 Staunton Ave Los Angeles, CA 90021

TEL. FAX. (800) 727-9262 (800) 727-9957 (213) 747-4500 (213) 747-3234

E-Mail: sales@coronalighting.com

PRODUCT #: CL-616

Area Lights

CX-704-BK

• Aluminum

## **Mounting Brackets**

CX-700 Aluminum Bracket, ½" NPT

Finishes: **BK**- Black, **BZ**- Bronze, **GR**- Green, **GT**- Granite, **RT**- Rust, **VG**- Verde Green,

WH- White

CX-704 Aluminum Bracket, 1/2" NPT

Finishes: **BK-** Black, **BZ-** Bronze, **GR-** Green, **GT-** Granite, **RT-** Rust, **VG-** Verde Green,

WH- White



