
SOFTENED EDGES CREATE WEATHERED FLAGSTONE APPEARANCE





TRAVERSTONE


2³/₈", 1³/₁₆"*

THICKNESS


9" x 9" I 9" x 12" I 9" x 15"*

DIMENSIONS

* English measurements are nominal. Exact dimensions are shown metrically as installed measurements.



Random



Running Bond

SPECS

- Surface is smooth. Chamfered edges blind spacer bars
- Square footage by shape, medium rectangle 25%, square 28%, large rectangle 47%
- (36) medium rectangle, (54) square, (54) large rectangle per cube
- Available only as 3 piece collection
- See product chart for English square footage and other information
- See product color run sheet for available colors
- 30mm thickness for overlays of existing pedestrian hard surfaces only