TRADITIONAL STAIR RAILS - RAIL DESIGNS:

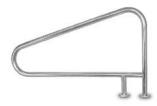
STAIR RAILS

DESCRIPTION	PART NUMBER
50" Deck to Deck Stair Rail - 3 Bend .049 wall	Part #D3D50049
50" Deck to Deck Stair Rail - 3 Bend .065 wall	Part #D3D50065
60" Deck to Deck Stair Rail - 3 Bend .049 wall	Part #D3D60049
60" Deck to Deck Stair Rail - 3 Bend .065 wall	Part #D3D60065
Deck to Deck Stair Rail - 4 Bend .049 wall	Part #D4D049
Deck to Deck Stair Rail - 4 Bend .065 wall	Part #D4D065
Deck to Deck Braced Stair Rail - 3 Bend .049 wall	Part #D3BD049
Deck to Deck Braced Stair Rail - 3 Bend .065 wall	Part #D3BD065
Deck to Deck Braced Stair Rail - 4 Bend .049 wall	Part #D4BD049
Deck to Deck Braced Stair Rail - 4 Bend .065 wall	Part #D4BD065
Deck to Deck Dipped Stair Rail - 5 Bend .049 wall	Part #D5D049
Deck to Deck Dipped Stair Rail - 5 Bend .065 wall	Part #D5D065

custom rail forms.



Deck to Deck Mounted 3 Bend Stair Rail Part# D3D50049



Deck to Deck Mounted 3 Bend Stair Rail w/Brace Part# D3BD049



Deck to Deck Mounted 4 Bend Stair Rail Part# D4D049



Deck to Deck Mounted 4 Bend Stair Rail w/Brace Part# D4BD049



Deck to Deck Mounted 5 Bend Dipped Stair Rail Part# D5D049

TG - Rev. 1/18


Visit: ICAaquatics.com for More Information

Check your local electrical code for bonding requirements.

CUSTOM POWDER COATED COLORS: White: -1; Black: -2; Earth: -3; Copper Vein: -4; Hammertone Gray: -6; Light Gray: -9 (add custom color code behind part # when ordering) **NOTE:** On ALL powder coated rails, the bottom 4" of the stainless steel is NOT powder coated. If you use 3" anchors, a 3" option is available upon request.

THERMO PLASTIC COLORS: White: -TPC-W; Gray: -TPC-G; Tan: -TPC-T (add custom color code behind part # when ordering) NOTE: All thermo plastic coated rails are encapsulated in plastic coating

and sealed at the ends with plastic caps.



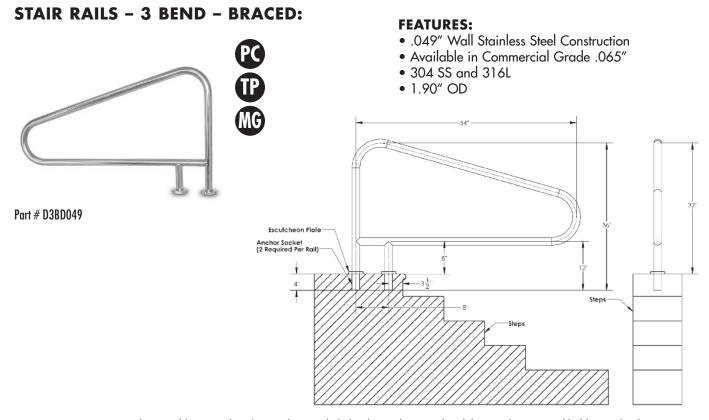


Please refer to the current price book to ensure rail finish availability.

NOTE: Escutcheons sold separately w/SS products; included with powder coated and thermo plastic coated ladders and rails. All measurements on center. Anchors are not included and recommended.

FEATURES: • .0.49" Wall Stainless Steel Construction • Available in Commercial Grade .065" • 304 SS and 316L • 1.90" OD Part # D3D50049 FEATURES: • .0.49" Wall Stainless Steel Construction • Available in Commercial Grade .065" • 304 SS and 316L • 1.90" OD

NOTE: Escutcheons sold separately w/SS products; included with powder coated and thermo plastic coated ladders and rails. *All measurements on center.* Anchors are not included and recommended.



NOTE: Escutcheons sold separately w/SS products; included with powder coated and thermo plastic coated ladders and rails. *All measurements on center.* Anchors are not included and recommended.