

LAB-040

Brass Flat Top Dome Path Light Cap Brass Accessory Packages











SPECIFICATIONS

Fixture Type

Fixture Components

Fixture Material

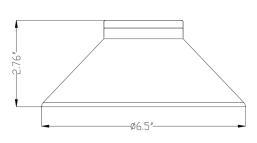
Fixture Style

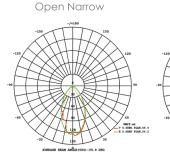
L (Lumien)

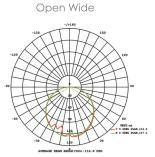
A (Accessory)

B (Brass)

040 (Brass Path Light Cap, Flat Top Dome Hat)







Construction: Brass Finish: Antique Brush

APPLICATION

Environment: Wet, Damp or Dry Area approved.

ACCESSORIES









WARRANTY

Lifetime Warranty on the Housing, 10 Year Warranty on the LED Light Source

CERTIFICATION

UL Listed | File #E501872

Lumien Lighting reserves the right to modify the design of our products at any time and data listed on spec sheets is subject to change.